

(A Govt. of India Enterprise, Ministry of Defence)

CIN: - L24292TG1970GOI001353

Corporate Office: - Plot No. 38-39, TSFC Building, Near ICICI Towers, Financial

District, Nanakramguda, Hyderabad-500032

Registered Office: - Kanchanbagh, Hyderabad-500058

Tel: 040-23456145; Fax: 040-23456110

e-mail:investors@bdl-india.in; website:www.bdl-india.in

BDL/CS/2022/SE-33

Date:08/09/2022

To,
The Manager
Compliance Department
The National Stock Exchange of India Ltd
Exchange Plaza,
Bandra-Kurla Complex, Bandra (East)
Mumbai- 400051
Scrip Code BDL

To,
The Manager
Compliance Department
BSE Limited
Phiroze Jeejeebhoy Tower,
Dalal Street, Mumbai- 400001
Scrip Code 541143

Dear Sir / Madam.

Subject: Schedule of Non-Deal Roadshows/Analyst/ Institutional Investors Meet

- 1. In terms of Regulation 30 and other applicable provisions of the Securities and Exchange Board of India (Listing Obligations and Disclosure Requirements) Regulations, 2015, as amended (the "SEBI LODR Regulations"), we inform you that BDL will be conducting Investor Outreach Program wherein it will be participating in Non-Deal Roadshows and meeting with prospective investors from September 12, 2022 onwards to September 15, 2022. A copy of Investor Presentation is attached.
- 2. This is for your information and record.

Thanking You,

Yours faithfully, For Bharat Dynamics Limited

N. Nagaraja Company Secretary

Winagazaji

Note: The above meeting schedule is subject to change. The change may happen due to exigencies, logistical disorders and last minute unscheduled appointments







BHARAT DYNAMICS LIMITED CORPORATE PRESENTATION

DISCLAIMER



By attending the meeting/telephonic call where this presentation is made, you agree to be bound by the trailing restrictions regarding the information disclosed in this presentation. This presentation has been prepared by Bharat Dynamics Limited (the "Company") solely for information purposes without any regard to any specific objectives, financial situations or information needs of any particular person and does not constitute a recommendation regarding the securities of the Company.

This presentation, its contents and any oral information provided in connection with this presentation are strictly confidential and should not be copied, published or reproduced in any form or distributed, disseminated or disclosed, in whole or part, by recipients directly or indirectly to any other person. Failure to comply with this restriction may constitute a violation of applicable securities laws.

This presentation contains certain statements that are or may be forward-looking statements. These statements include descriptions regarding the intent, belief or current expectations of the Company or its directors and officers with respect to the results of operations and financial condition of the Company. These statements can be recognized by the use of words such as "expects," "plans," "will," "estimates," or other words of similar meaning. Such forward-looking statements are not guarantees of future performance and involve risks and uncertainties, and actual results may differ from those in such forward-looking statements as a result of various factors and assumptions which the Company believes to be reasonable in light of its operating experience in recent years. The risks and uncertainties relating to these statements include, but not limited to, risks and uncertainties, regarding fluctuations in earnings, our ability to manage growth and competition, among others. The Company does not undertake any obligation to revise or update any forward-looking statement that may be made from time to time by or on behalf of the Company. Any investment in securities issued by the Company will also involve certain risks. There may be additional material risks that are currently not considered to be material or of which the Company, its promoters, any placement agent, their respective advisers or representatives are unaware. Against the background of these risks, uncertainties and other factors, viewers of this presentation are cautioned not to place undue reliance on these forward-looking statements will be at your sole risk.

The information contained in this presentation has not been independently verified. The information in this presentation is in summary form and does not purport to be complete. No representation, warranty, guarantee or undertaking, express or implied, is or will be made as to, and no reliance should be placed on, the accuracy, completeness, correctness or fairness of the information, estimates, projections and opinions contained in this presentation. Potential investors must make their own assessment of the relevance, accuracy and adequacy of the information contained in this presentation and must make such independent investigation as they may consider necessary or appropriate for such purpose. Such information and opinions are in all events not current after the date of this presentation. Further, past performance of the Company is not necessarily indicative of its future results. Any opinions expressed in this presentation or the contents of this presentation are subject to change without notice. This presentation should not be construed as legal, tax, investment or other advice. Neither the Company or its promoters, nor any placement agent or their respective advisers or representatives shall have any responsibility or liability whatsoever (for negligence or otherwise) for any loss howsoever arising from this presentation or its contents or otherwise or representatives is under any obligation to update or keep current the information contained herein.

This presentation does not constitute or form part of and should not be construed as, directly or indirectly, any advertisement, offer or invitation or inducement to sell or issue, or any solicitation of any offer to purchase or subscribe for, any securities of the Company by any person whether by way of private placement or to the public, in any jurisdiction, including in India, the United States, Australia, Canada or Japan, nor shall it or any part of it or the fact of its distribution form the basis of, or be relied on in connection with, any investment decision or any contract or commitment therefor. Investing in securities involves certain risks and potential investors should note that the value of the securities may go down or up. Accordingly, potential investors should obtain and must conduct their own investigation and analysis of the relevant information carefully before investing.

This presentation is not a prospectus, a statement in lieu of a prospectus, an offering circular, an advertisement or an offer document under the Companies Act, 2013, the Securities and Exchange Board of India (Issue of Capital and Disclosure Requirements) Regulations, 2018, each as amended, or any other applicable law in India.

In this presentation:

- All figures mentioned are for the Company as a standalone entity and are as of March 31, 2022 unless indicated otherwise.
- 1 Crore = 10 Million = 100 Lakh and 1 USD = Rs 79.28 (for Slide 3 to 8)

OVERVIEW



Rich History

- Bharat Dynamics Limited (BDL) was established in Hyderabad in the year 1970 as a Government of India Enterprise under the Ministry of Defence
- BDL was nominated as a Mini- Ratna Category I Company by the Government of India in 2000

Pioneer

- Identified as the Prime Production Agency for products under the most successful 'Integrated Guided Missile Development Programme' (IGMDP)
 of 1980s
- Productionized India's first state-of-the-art Surface-to-Surface Missile Prithvi
- IGMDP is one India's most successful defence projects, all missiles Prithvi, Akash, Agni have been successfully inducted



Product Expertise & Innovation

Robust Manufacturing Capability

Strong Financial Performance

- Starting from an Anti Tank Guided Missile (ATGM) manufacturing company, has forayed into the fields of Surface to Air Missile Weapon Systems, Air-to-Air Missile weapon System, under water weapon systems and associated equipments and also Refurbishment of missiles
- Sole manufacturer of Missiles and Torpedoes and also Weapon System integrator for Armed Forces
- Designed and developed Counter Measure Dispensing System (CMDS) for the Armed Forces
- Headquarters situated in Hyderabad, Telangana. Company has currently 3 Manufacturing Facilities in Hyderabad, Telangana, Bhanur (Dist: Sangareddy, Telangana) & Vishakhapatnam, Andhra Pradesh
- In the process of the setting up of facilities at Ibrahimpatnam (Telangana), Amravati (Maharashtra) & Jhansi (UP). Established static test facility at Ibrahimpatnam Unit. 5 MW Solar power plant was also established at Bhanur Unit and at Ibrahimpatnam Unit, Telangana.
- Established Seeker Facility center, Warhead Production facility and in the process of setting up of High Temperature Carbon Composite Manufacturing facility at Hyderabad towards achieving self-reliance and cost/time effectiveness.
- Established Surface Mount Technology and High Performance Computing facility at its Hyderabad unit
- Implementing Industry 4.0 and received Green Channel Certification for Launcher spares assembly at Bhanur Unit.
- Continuously Strived to Improve Efficiency : MoU Rating

2017-18: Very Good; 2018-19: Good; 2019-20: Very Good; 2020-21: Good; 2021-22: Under Evaluation

- Consistently a profit making company with strong operating performance.
- FY 21-22 PAT INR 500 Cr (\$63.07 million); Revenue INR 2817 Cr (Gross) (\$355.32 million)
- Consistently paying dividends to shareholders. In 2021-22 Interim Dividend INR 7.30 per share and Final Dividend of INR 1.00 was declared.






BHARAT DYNAMICS LIMITED STRONG PRODUCT SUITE



Surface – to – Air Missile (SAM) & Air –to-Air Missile







Underwater Weapons





Akash Weapon System

- Indigenously developed by DRDO, an all weather, air defence weapon system. Indigenization Level: 96%
- The missile uses a high explosive, pre-fragmented warhead that can engage multiple threats simultaneously
- Integral Ramjet Rocket, capability of intercepting multiple targets in multiple directions at a max height of 18 km
- · Inducted into Indian Army & Air Force and offered for Export

Medium Range SAM (MRSAM) /(LRSAM)

- Transfer of Technology ("ToT") jointly from DRDO and Israeli Aerospace Industries, Israel
- It is a high response, quick reaction vertical launch supersonic missile, designed to neutralize enemy aerial threats –
 missiles, aircrafts, guided bombs and helicopters
- Requirement is for Indian Army, Navy and Air Force

Astra Weapon System

- Beyond visual range Air to Air missile
- Fully indigenized missile developed by DRDO & being manufactured by BDL.
- Requirement is for Indian Air Force and Indian Navy

Heavy Weight Torpedo

- Ship launched, electrically propelled underwater weapon equipped with one of the most advanced automatic guidance systems.
- The Torpedo uses its own intelligence in tracking the target
- Indigenized Product and being delivered to Indian Navy. Indigenization Level: 86%

Light Weight Torpedo

- DRDO Developed Indigenous Product, launched from a ship or a helicopter.
- Used for anti submarine warfare
- Delivered to Indian Navy and Friendly Foreign Country. Indigenization Level: 91%

BHARAT DYNAMICS LIMITED STRONG PRODUCT SUITE



Anti Tank Guided Missile (ATGM)



Counter Measure Devices



Milan-2T

- 2nd Generation, Wire Guided with tandem warhead to destroy tanks
- The Milan warhead can target both moving and stationary targets
- ToT from MBDA, France. Indigenization Level: 71%

Konkurs - M

- 2nd Generation, Wire Guided with tandem warhead designed to destroy moving and stationary armored targets. It can be launched from vehicles and ground launchers
- ToT from KBP Tula, Russia. Indigenization Level: 96.3%
- · Being delivered to Indian Army and also offered for export

<u>Invar</u>

- 2nd Generation plus mechanized infantry weapon which can be fired from the gun barrel of a T-90 tank
- Used to destroy armoured vehicles
- ToT from Rosoboronexport (ROE), Russia. Indigenization Level: 87.9%

Counter Measures Dispensing System (CMDS)

- State-of-the-art Flare and Chaff Dispensing System providing self-protection to the aircraft against missiles
- Can be activated by the pilot or the radar warning receiver of the aircraft
- In-house developed product inducted into Indian Air Force in all platforms
- · Export Order also received

Anti Torpedo System

• It is meant to counter the threat posed to any submarine by any active and / or passive homing torpedo

ROBUST MANUFACTURING FACILTIES



Hyderabad

- ATGMs
- SAMs
- Countermeasures
- Refurbishment of Missiles





Bhanur

- ATGMs
- A to A Missiles

<u>Vishakhapatnam</u>

Underwater Weapons



Upcoming Facilities

Ibrahimpatnam Unit (Telangana)

Jhansi Unit (UP)

Amaravati (Maharashtra)

Continuously Investing for the Future

Established Seeker Facility Centre and Warhead Production facility

Industry 4.0 Implementation

Establishing High Temperature Carbon Composite Manufacturing Facility

Received Green Channel Certification for Konkurs-M launchers

BHARAT DYNAMICS LIMITED STRONG FOCUS ON INNOVATION



Associated with DRDO as Development Partner as well as Production agency for various programs

ToT Agreements with Major Foreign OEMs. New Avenues being explored with leading Foreign OEMs for production of new Missile weapon systems in India.

Key Initiatives

Has set up exclusive Missile Development Group for development of Futuristic Weapons

Designed and developed unguided bombs for dropping from drones

Key New Products in the Pipeline

- Amogha III
- MPATGM: Man Portable Anti Tank Guided Missile.
- Akash (NG)
- VLSRSAM: Vertically Launched Short Range Surface to Air Missile
- ULPGM: UAV Launched Precision Guided Missile.
- MTE : Mobile Target Emulator.
- Helina (Dhruvastra)
- NAG

- Dishani
- Garudastra
- · ERASR: Extended Range Anti Submarine Rocket.
- · MIGM: Multi Influential Ground Mines.
- · SAAW: Smart Anti Airfield Weapon.
- QR-SAM: Quick Reaction Surface to Air Missile.
- ASRAAM : Advanced Short Range Air to Air Missile.
- MISTRAL

Recent MoUs Entered:

- ✓ MoU with M/s High Energy Materials Research Laboratory/DRDO-Towards consultancy for establishment of Extruded Double-base Propellants (EDB) facility at Jhansi, UP.
- ✓ MoU with M/s Tawazun Holding Company LLC, UAE to jointly implementing business opportunities in both countries

ORDER BOOK POSITION



Stable Order Book

Order Book As on 1 April 2022

INR 10170 Cr (\$ 1282.80 million)

New Orders received upto 30 June 2022 INR 2520 Cr (\$ 317.86 million)

Order Book As on 30 June 2022

INR 12000 Cr (Approx.) (\$ 1513.62 million)

Anticipated Orders in pipeline Worth around INR 20000 Cr. (\$ 2522.70 million)

Akash IA Order for two regiments

MR-SAM (IN)

R-73 Refurbishment Spike ER2, HELINA, SAAW & CMDS (for MHL)

Mistral & ASRAAM

Exports Are Expected To Be A Key Avenue of Growth For BDL

- New Export Policy has been framed in line with MoD Guidelines.
- High Potential for Export for its products to friendly countries
- Company participated in events such as EDEX at Egypt and Airshow at Dubai in the year 2021-22 which has positioned as a major global event to showcase India's ability in defence manufacturing

BDL exports Light Weight Torpedoes & CMDS to friendly Foreign countries

Export Orders received: INR 349 Cr Approx (\$44.02 Million)







Akash SAM



Weight Torpedo



Light



CMDS



Konkurs M

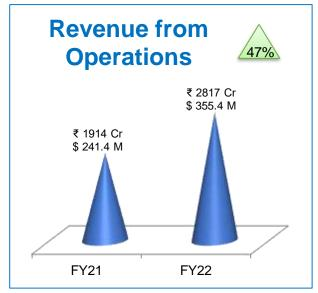


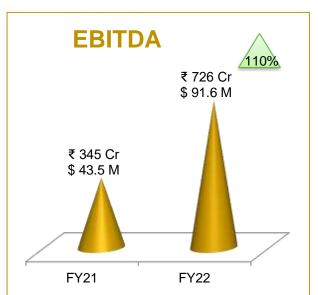
SAAW

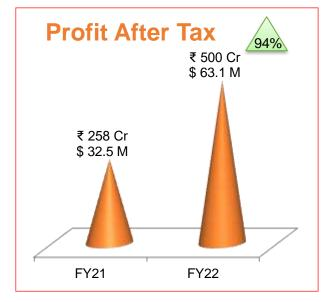


Astra



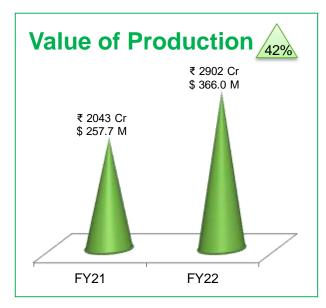








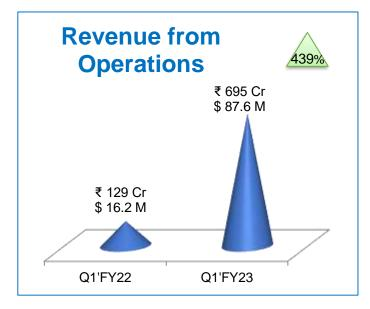


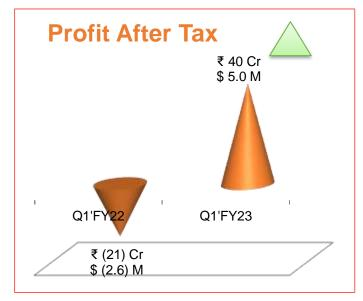


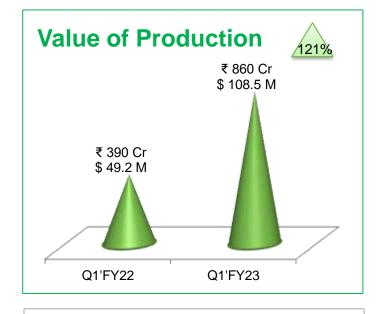


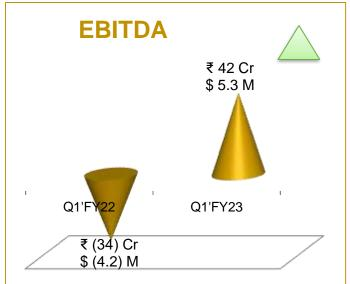
KEY FINANCIAL HIGHLIGHTS Q1 FY 2022-23

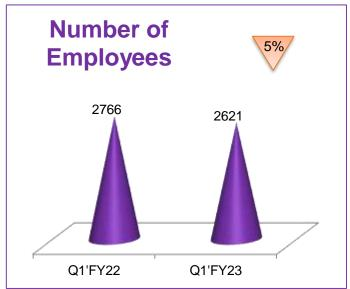


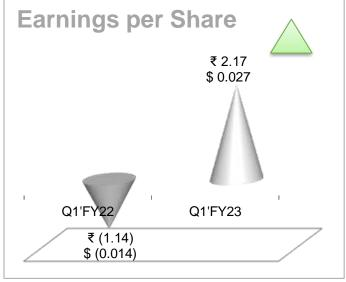








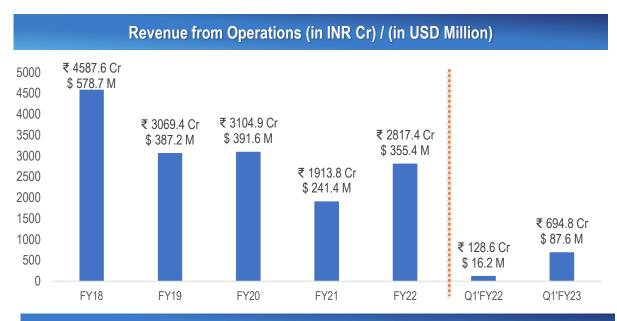


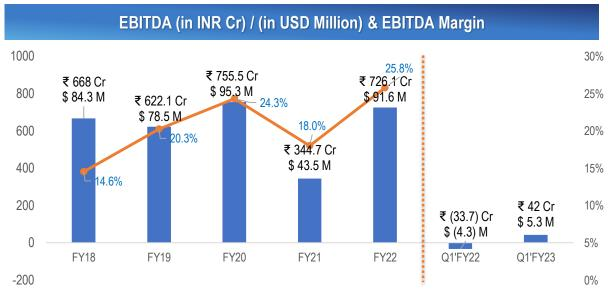


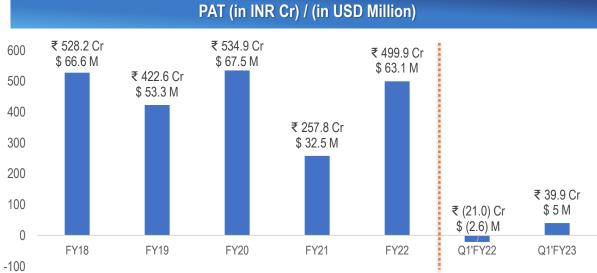
Conversion 1 \$ = 79.28 ₹ i.e., as on 30th Jun' 2022

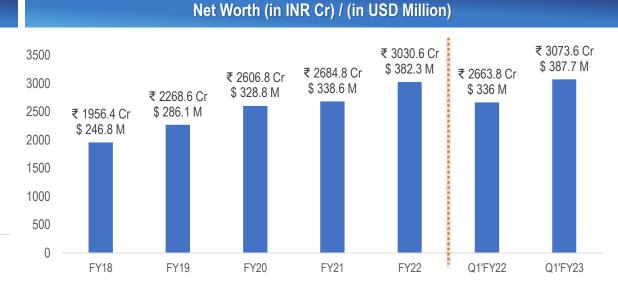
KEY FINANCIAL HIGHLIGHTS







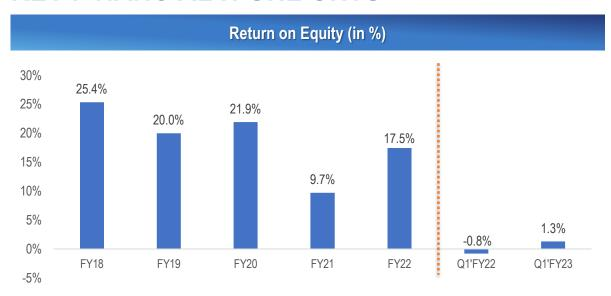


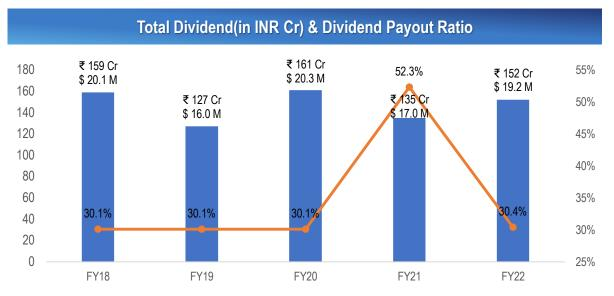


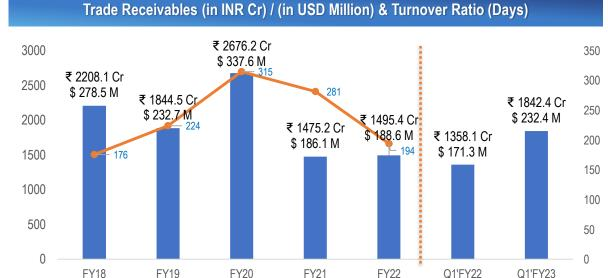
Conversion 1 \$ = 79.28 ₹ i.e., as on 30th Jun' 2022

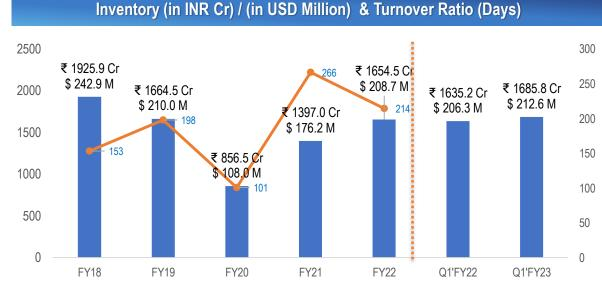
KEY FINANCIAL HIGHLIGHTS











FINANCIAL SUMMARY



Particulars	Units	Q1'FY23	Q1'FY22	FY22	FY21	FY20	FY19	FY18
Revenue from Operations	₹ Cr.	694.80	128.59	2817.40	1913.76	3104.87	3069.35	4587.60
Profit Before Exceptional Items and Tax	₹ Cr.	53.34	(28.19)	743.50	340.88	742.45	671.36	773.82
Profit Before Tax	₹ Cr.	53.34	(28.19)	709.91	340.88	742.45	671.36	773.82
Profit After Tax	₹ Cr.	39.86	(20.95)	499.92	257.77	534.90	422.59	528.15
Value of Production	₹ Cr.	859.91	389.78	2901.76	2042.67	2601.21	3235.22	4641.30
Material Consumption	₹ Cr.	605.49	257.79	1638.39	970.08	1014.09	1818.97	2907.59
Equity	₹ Cr.	183.28	183.28	183.28	183.28	183.28	183.28	183.28
Inventory	₹ Cr.	1685.84	1635.21	1654.45	1397.01	856.52	1664.53	1925.87
Trade Receivables	₹ Cr.	1842.36	1358.14	1495.36	1475.20	2676.19	1844.53	2208.13
Capital Employed*	₹ Cr.	3013.43*	2608.86*	2973.45*	2637.01*	3191.76	2347.34	1954.05
Net Worth	₹ Cr.	3073.59	2663.82	3030.56	2684.75	2606.83	2268.55	1956.38
Number of Employees	Nos.	2621	2766	2674	2812	2950	3034	3095
Employee Costs	₹ Cr.	135.87	126.20	570.66	501.09	534.03	534.21	529.34
Employee Costs to Sales	%	20%	98%	20%	26%	17%	17%	12%
Earnings per Share (EPS) (Not Annualised)	₹	2.17	(1.14)	27.28	14.06	29.18	23.06	26.65
Dividend per Share	₹			8.30	7.35	8.80	6.92	8.65

^{*}Capital Employed (FY21 onwards) is calculated using formula Networth + Debt + Deferred Tax Liability (Net) as per the Guidance Note on ICAI on Schedule III to the Companies Act, 2013.

FINANCIAL SUMMARY



Particulars	Units	Q1'FY23	Q1'FY22	FY22	FY21	FY20	FY19	FY18
Revenue from Operations	Million USD	87.64	16.22	355.37	241.39	391.63	387.15	578.66
Profit Before Exceptional Items and Tax	Million USD	6.73	(3.56)	93.78	43.00	93.65	84.68	97.61
Profit Before Tax	Million USD	6.73	(3.56)	89.54	43.00	93.65	84.68	97.61
Profit After Tax	Million USD	5.03	(2.64)	63.06	32.51	67.47	53.30	66.62
Value of Production	Million USD	108.46	49.16	366.01	257.65	328.10	408.08	585.43
Material Consumption	Million USD	76.37	32.52	206.66	122.36	127.91	229.44	366.75
Equity	Million USD	23.12	23.12	23.12	23.12	23.12	23.12	23.12
Inventory	Million USD	212.64	206.26	208.68	176.21	108.04	209.96	242.92
Trade Receivables	Million USD	232.39	171.31	188.62	186.07	337.56	232.66	278.52
Capital Employed*	Million USD	380.10*	329.07*	375.06*	332.62*	402.59	296.08	246.47
Net Worth	Million USD	387.69	336.00	382.26	338.64	328.81	286.14	246.77
Number of Employees	Nos.	2621	2766	2674	2812	2950	3034	3095
Employee Costs	Million USD	17.14	15.92	71.98	63.21	67.36	67.38	66.77
Employee Costs to Sales	%	20%	98%	20%	26%	17%	17%	12%
Earnings per Share (EPS) (Not Annualised)	USD	0.027	(0.014)	0.344	0.177	0.368	0.291	0.336
Dividend per Share	USD			0.105	0.093	0.111	0.087	0.109

^{*}Capital Employed (FY21 onwards) is calculated using formula Networth + Debt + Deferred Tax Liability (Net) as per the Guidance Note on ICAI on Schedule III to the Companies Act, 2013. Conversion 1 \$ = 79.28 ₹ i.e., as on 30th Jun' 2022



THANK YOU